

Add.: No. 18, Kangzhong Road, Gongshu District, Hangzhou, 310015, China Tel: +86-571-88399635 Fax: +86-571-89971205 www.hpwinner.com sales@hpwin.com

# **Specifications LED Module M1H-H Series**



#### **Features**

- Lumileds Luxeon TX LED;
- IP68 rated modules;
- 5VA rated for fire resistance;
- Lumen flux: up to 6100lm per module;
- Low maintenance cost with lifetime >60,000hrs (L70);
- Multiple lighting distribution options available;
- Optical lens transmittance up to 98%;
- Multiple modules can easily be connected in series via connector offering;
- 10 years warranty;
- Approvals:





### **Applications**

- Street Lighting
- **Tunnel Lighting**



Add.: No. 18, Kangzhong Road, Gongshu District, Hangzhou, 310015, China Tel: +86-571-88399635 Fax: +86-571-89971205 www.hpwinner.com sales@hpwin.com

# **Contents**

echnical Drawings	.3
erformance	.3
eam Type	4
ircuit Diagram	5
rivers Recommendation	5
/aterproof Connectors Recommendation	6
ackaging	6
odule Part Number	.7

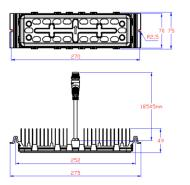


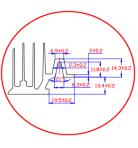
Add.: No. 18, Kangzhong Road, Gongshu District, Hangzhou, 310015, China Tel: +86-571-88399635 Fax: +86-571-89971205 www.hpwinner.com sales@hpwin.com

# **Mechnical Drawings**

Dimensions 275x75x49mm

Net Weight 0.85ka





Tolerance: ±2.0mm, unless otherwise specified.

#### **Performance**

Series	Lighting Source	Drive Current	T <sub>c</sub> <sup>[7]</sup>	Nominal CCT			Typical Flux [1][2][3]	Typical Efficacy	Color Consistency	Location of T <sub>c</sub> Point		
				3000K		3990lm	4200lm	117lm/W		On the heat sink of the module, 17mm from		
				4000K	70	4275lm	4500lm	125lm/W		the edge and 33mm apart (16.5mm on either		
				5000K	70	4275lm	4500lm	125lm/W		side of the centerline of the module).		
		700mA	50°C	5700K		4275lm	4500lm	125lm/W	5 SDCM			
				3000K	3000K 4000K 5000K	3392lm	3570lm	99lm/W		See the picture below:		
				4000K		3634lm	3825lm	107lm/W				
M1H-H	18 x Lumileds Luxeon TX LEDs			5000K		3634lm	3825lm	107lm/W				
WTH-H				3000K		5415lm	5700lm	102lm/W				
						4000K	K	5795lm	6100lm	109lm/W		The state of the s
						5000K 70	5795lm	6100lm	109lm/W	1	Tc Point Tc Point	
		1050mA	1050mA 65°C	5700K	1	5795lm	6100lm	109lm/W	=	J 33mm		
				3000K		4603lm	4845lm	87lm/W				
				4000K 80	4926lm	5185lm	93lm/W	1	17mes			
				5000K		4926lm	5185lm	93lm/W				

Notes: [1] Flux and efficacy values above are based on steady-state measurements done in 25°C ambient temperature where there is a tolerance of ±3°C on T<sub>c</sub>.

[2] Flux and efficacy data above are based on lens transmittance 98%.

[3] Lumileds LED maintains a tolerance of  $\pm 6.5\%$  on luminous flux and  $\pm 2$  on CRI.

Item	Minimum	Typical	Maximum
Forward Voltage (@ 700mA, T <sub>c</sub> =50°C) [4][5]	49.5V	51.3V	54V
Power Consumption (@ 700mA, T <sub>c</sub> =50°C) [4]	34.65W	35.91W	37.8W

Current	L70	Maximum T <sub>c</sub> <sup>[6]</sup>	
700mA	>60,000 hrs	100.7°C	
1050mA	>60,000 hrs	98.5°C	

Notes: [4] Voltage and power values are based on calculated LED values @100% driver efficiency.

Use for reference only since temperature and LED driver current have influence on forward voltage and on power consumption.

[5] Lumileds LED maintains a tolerance of  $\pm 0.06 \text{V}$  on forward voltage measurments.

Current	@700mA	@1050mA	@Maximum <sup>[7]</sup> 1100mA
Maximum T <sub>c</sub> <sup>[6]</sup>	100.7°C	98.5°C	98.2°C

IP Rating	Storage Temperature	Relative Humidity	
IP68	-40~+50°C	10%~90%	

Notes: [6] Theoretically calculated  $T_c$  value based on maximum  $T_s$  105 $^{\circ}$ C as per warranty.

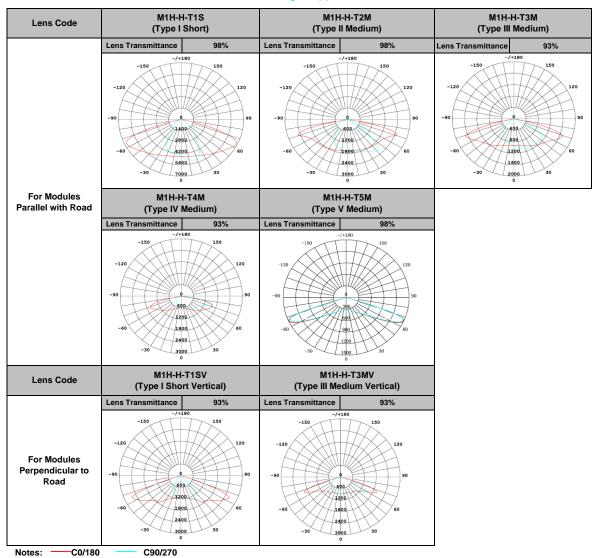
[7] Maximum actual drive current. Drive current, including current ripple, should not exceed 1200mA.



Add.: No. 18, Kangzhong Road, Gongshu District, Hangzhou, 310015, China Tel: +86-571-88399635 Fax: +86-571-89971205 www.hpwinner.com sales@hpwin.com

# **Beam Type**

# For Street Light Applications

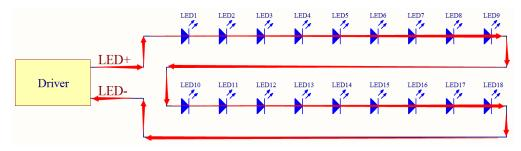


Installation guide: the arrow on the lens (parallel with C90/270) should be perpendicular to road and directs to road center.



Add.: No. 18, Kangzhong Road, Gongshu District, Hangzhou, 310015, China Tel: +86-571-88399635 Fax: +86-571-89971205 www.hpwinner.com sales@hpwin.com

# **Circuit Diagram**



# **Drivers Recommendation**

<b>Driver Description</b>	Inventronics	Philips
Driver for 1 module @700mA	EUC-052S070DT <sup>5</sup>	XI075C070V105CNY2 <sup>5</sup>
Driver for 2 modules @700mA	EUG-096S105DT <sup>4</sup>	XI100C110V143BSY1 <sup>45</sup>
Driver for 3 modules @700mA	EUG-150S105DT <sup>4</sup>	LEDINTA0700C210DO <sup>5</sup>
Driver for 4 modules @700mA	EUG-200S105DT <sup>4</sup>	XI300C150V300BSR1 <sup>45</sup>
Driver for 5 modules @700mA	EUG-240S105DT <sup>4</sup>	XI300C150V300BSR1 <sup>45</sup>
Driver for 1 module @1050mA	EUG-075S105DT <sup>4</sup>	XI100C110V143BSY1 <sup>45</sup>
Driver for 2 modules @1050mA	EUG-150S105DT <sup>4</sup>	XI150C105V140CNF1 <sup>5</sup>
Driver for 3 modules @1050mA	EUG-200S105DT <sup>4</sup>	XI300C150V300BSR1 <sup>45</sup>
Driver for 4 modules @1050mA	EUD-320S150DT <sup>4</sup>	XI300C150V300BSR1 <sup>45</sup>
Driver for 5 modules @1050mA	EUD-320S150DT <sup>4</sup>	XI300C150V300BSR1 <sup>45</sup>

- 1. Alternative board + driver configurations can be evaluated upon request.
- 2. Please refer to the driver datasheet for detailed specifications.
- 3. All drivers feature 0-10V dimming.
- 4. Driver output current can be adjusted.
- 5. For outdoor lighting application, this driver should work with a line-earth 10KV SPD.

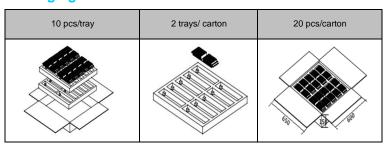
# **Waterproof Connectors Recommendation**

Picture	Model	Description	Length
	C2A-01M500	IP68 female connector for 1 module	Single female terminal 49.5mm + flying leads 550±50mm
	C2A-S2M500	IP68 female connector for 2 modules in series	Dual female terminal 78.1mm + flying leads 550±50mm
	C2A-S3M500	IP68 female connector for 3 modules in series	Triple female terminal 113.1mm + flying leads 550±50mm
0	C2A-S4M500	IP68 female connnector for 4 modules in series	Quad female terminal 148.1mm + flying leads 550±50mm
	C2A-01F500	IP68 male connector	Single male terminal 55.7mm + flying leads 550±50mm
	C2A-1FS1M	IP68 male and female connector for extension	Single female terminal 49.5mm + cable 200±20mm + single male terminal 55.7mm
	C2A-S2M200F	IP68 male and female connector for 2 modules in series	Dual female terminal 78.1mm + cable 200±20mm + single male terminal 55.7mm
(0) (0) (0)	C2A-S3M200F	IP68 male and female connector for 3 modules in series	Triple female terminal 113.1mm + cable 200±20mm + single male terminal 55.7mm
	C2A-S4M200F	IP68 male and female connector for 4 modules in series	Dual female terminal 148.1mm + cable 200±20mm + single male terminal 55.7mm

The connectors are allowed to be used in combination for 5-module connection and extending purpose. Notes:

Cable Specifications Withstanding DC Voltage		Withstanding Current	Certification	Working Temperature	
2x18 AWG	420Vdc	10A	UL	-40∼+80°C	

# **Packaging**



#### Notes:

- 1. Carton dimensions: 650x600x150mm
- 2. Gross weight: 19.8kg (Empty package: 2.8kg)



Add.: No. 18, Kangzhong Road, Gongshu District, Hangzhou, 310015, China Tel: +86-571-88399635 Fax: +86-571-89971205 www.hpwinner.com sales@hpwin.com

### **Module Part Number**

Example:

# 

1. Module Series	2. Voltage	3. Beam Type	4. LED Type	5. CRI/CCT
M1H	<b>H</b> = 49.5-54V	T1S = Type I Short	LTX	730 = 70CRI/3000CCT
- High Power LED's		T2M = Type II Medium	= Lumileds Luxeon TX	<b>740</b> = 70CRI/4000CCT
		T3M = Type III Medium		<b>750</b> = 70CRI/5000CCT
		<b>T4M</b> = Type IV Medium		<b>757</b> = 70CRI/5700CCT
		T5M = Type V Medium		830 = 80CRI/3000CCT
		T1SV = Type I Short Vertical		<b>840</b> = 80CRI/4000CCT
		T3MV = Type III Medium Vertical		<b>850</b> = 80CRI/5000CCT